

# 22-23 Climate Survey for Campus-based Staff

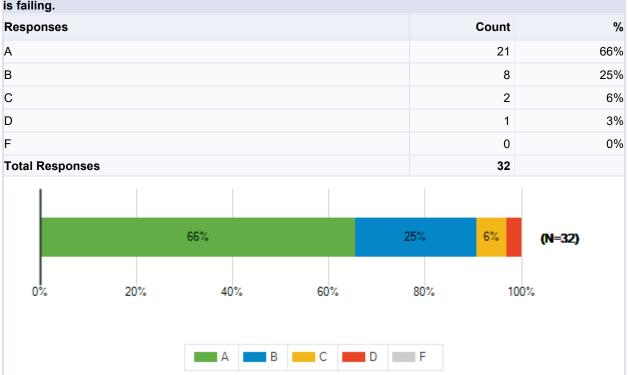
**Survey Results** 

## **Morgan Elementary**

Lamar Consolidated ISD February 1 - 22, 2023



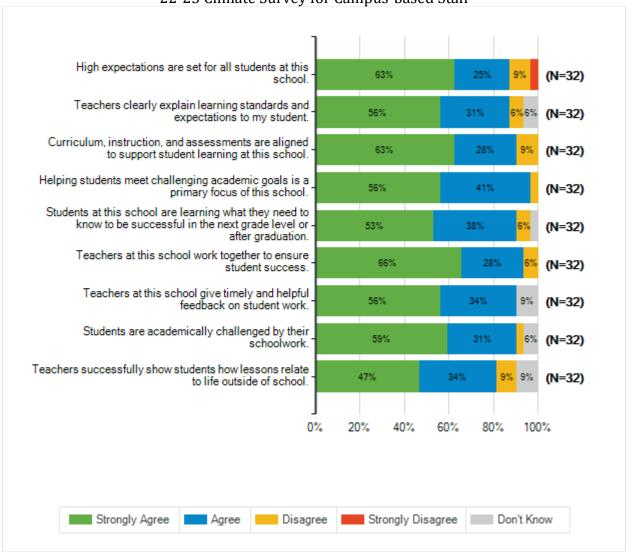
Students receive grades of A, B, C, D or F to report the quality of their work. What grade would you give the overall quality of the education at your school? On this scale, A represents outstanding, C is average and F is failing.



### How strongly do you agree or disagree with each of the following statements?

Below are statements about the quality of education your students receive at this school. As you respond, please think about your experiences this school year.

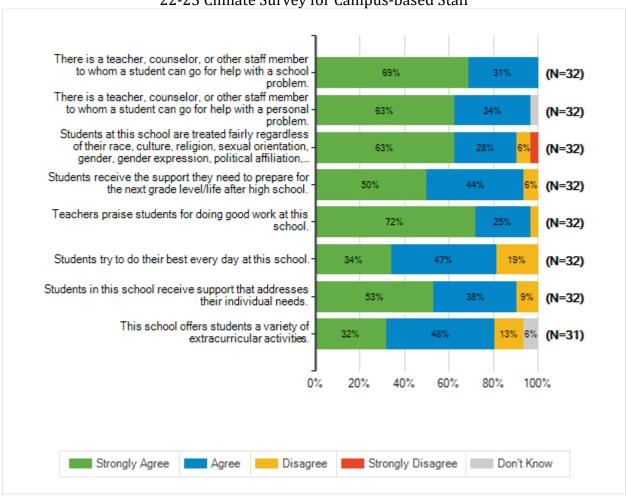
		Strongly Agree	Agree	Disagree	Strongly Disagree	Don't Know	Total Responses
	High expectations are set for	20	8	3	1	0	
(a)	all students at this school.	63%	25%	9%	3%	0%	32
	Teachers clearly explain	18	10	2	0	2	
(b)	learning standards and expectations to my student.	56%	31%	6%	0%	6%	32
	Curriculum, instruction, and assessments are aligned to	20	9	3	0	0	
(c)	support student learning at this school.	63%	28%	9%	0%	0%	32
	Helping students meet	18	13	1	0	0	
(d)	challenging academic goals is a primary focus of this school.	56%	41%	3%	0%	0%	32
	Students at this school are learning what they need to	17	12	2	0	1	
(e)	know to be successful in the next grade level or after graduation.	53%	38%	6%	0%	3%	32
	Teachers at this school work	21	9	2	0	0	
(f)	together to ensure student success.	66%	28%	6%	0%	0%	32
	Teachers at this school give	18	11	0	0	3	
(g)	timely and helpful feedback on student work.	56%	34%	0%	0%	9%	32
	Students are academically	19	10	1	0	2	
(h)	challenged by their schoolwork.	59%	31%	3%	0%	6%	32
	Teachers successfully show	15	11	3	0	3	
(i)	students how lessons relate to life outside of school.	47%	34%	9%	0%	9%	32



### How strongly do you agree or disagree with each of the following statements?

Below are statements about the support students receive at school. As you respond, please think about your experiences this school year.

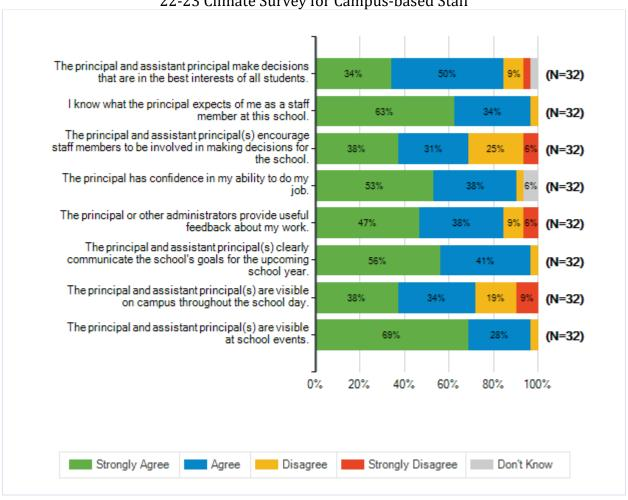
,	ir experiences this school ye						
		Strongly Agree	Agree	Disagree	Strongly Disagree	Don't Know	Total Responses
	There is a teacher, counselor, or other staff member to	22	10	0	0	0	
(a)	whom a student can go for help with a school problem.	69%	31%	0%	0%	0%	32
	There is a teacher, counselor, or other staff member to	20	11	0	0	1	
(b)	whom a student can go for help with a personal problem.	63%	34%	0%	0%	3%	32
	Students at this school are treated fairly regardless of their race, culture, religion,	20	9	2	1	0	
(c)	sexual orientation, gender, gender expression, political affiliation, physical appearance or ability.	63%	28%	6%	3%	0%	32
	Students receive the support they need to prepare for the	16	14	2	0	0	
(d)	next grade level/life after high school.	50%	44%	6%	0%	0%	32
	Teachers praise students for	23	8	1	0	0	
(e)	doing good work at this school.	72%	25%	3%	0%	0%	32
	Students try to do their best	11	15	6	0	0	
(f)	every day at this school.	34%	47%	19%	0%	0%	32
	Students in this school	17	12	3	0	0	
(g)	) receive support that addresses their individual needs.	53%	38%	9%	0%	0%	32
	This school offers students a	10	15	4	0	2	
(h)	variety of extracurricular activities.	32%	48%	13%	0%	6%	31

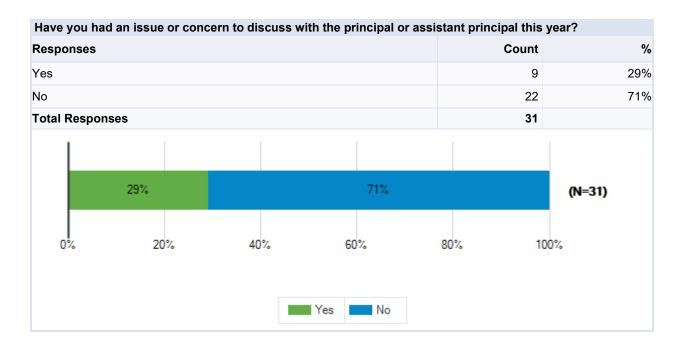


## How strongly do you agree or disagree with each of the following statements?

Below are statements related to your school's leadership. As you respond, please think about your experiences this school year.

exp	periences this school year.							
		Strongly Agree	Agree	Disagree	Strongly Disagree	Don't Know	Total Responses	
	The principal and assistant principal make decisions that	11	16	3	1	1		
(a)	are in the best interests of all students.	34%	50%	9%	3%	3%	32	
	I know what the principal	20	11	1	0	0		
(b)	expects of me as a staff member at this school.	63%	34%	3%	0%	0%	32	
	The principal and assistant principal(s) encourage staff	12	10	8	2	0		
(c)	) members to be involved in making decisions for the school.	38%	31%	25%	6%	0%	32	
	The principal has confidence in my ability to do my job.	The principal has confidence	17	12	1	0	2	
(d)		lity to do my job. 53% 38% 3% 0% 6%	6%	32				
	The principal or other	15	12	3	2	0		
(e)	administrators provide useful feedback about my work.	47%	38%	9%	6%	0%	32	
	The principal and assistant principal(s) clearly	18	13	1	0	0		
(f)	communicate the school's goals for the upcoming school year.	56%	41%	3%	0%	0%	32	
	The principal and assistant	12	11	6	3	0		
(g)	principal(s) are visible on campus throughout the school day.	38%	34%	19%	9%	0%	32	
	The principal and assistant	22	9	1	0	0		
(h)	principal(s) are visible at school events.	69%	28%	3%	0%	0%	32	

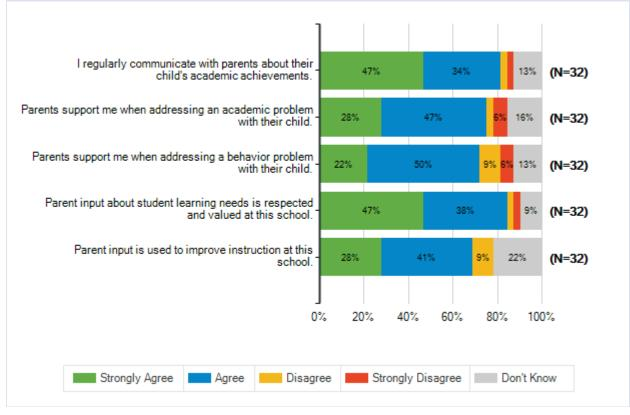




		Strongly Agree	Agree	Disagree	Strongly Disagree	Don't Know	Total Responses
	ho or sho was available to	3	5	1	0	0	
a)	he or she was available to talk to you.	33%	56%	11%	0%	0%	9
	he or she was courteous	3	6	0	0	0	
o)	and listened to your concerns.	33%	67%	0%	0%	0%	9
	he or she responded to	3	5	1	0	0	
2)	your concerns in a professional manner.	33%	56%	11%	0%	0%	9
	he or she resolved your	3	4	2	0	0	
(t	concerns.	33%	44%	22%	0%	0%	9
	he or she was court		tened to your	33%	56%		(N=9) (N=9)
			concerns.	35%	6/%		N=9)
	he or she respon	ded to your o	concerns in a onal manner.	33%	56%	11% (	N=9)
	he or sh	e resolved yo	our concerns	33%	44%	22%	N=9)
			0%	20%	40% 60%	80% 100%	•

# How strongly do you agree or disagree with each of the following statements? Below are statements related to family engagement. As you respond, please think about your experiences this school year. Strongly Agree Disagree Strongly Disagree Don't Know Responses I regularly communicate with 15 11 1 1 4

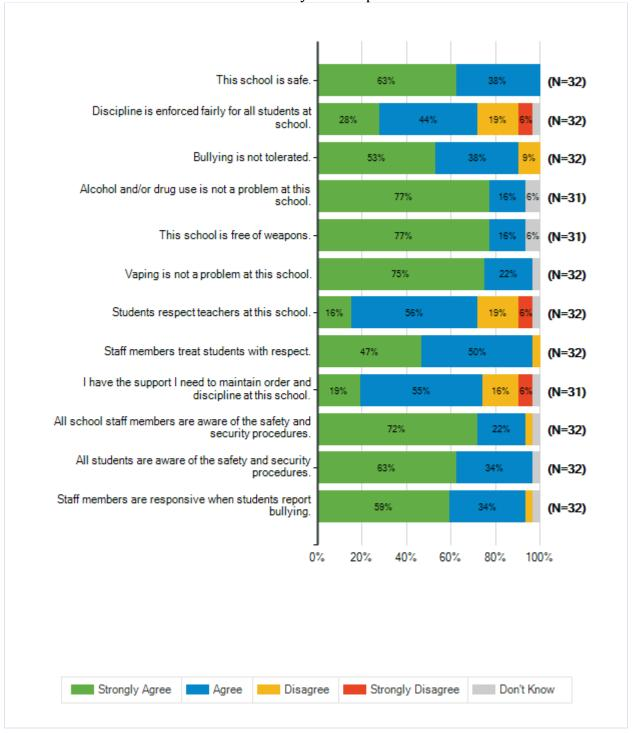
		Strongly Agree	Agree	Disagree	Strongly Disagree	Don't Know	Total Responses
	I regularly communicate with	15	11	1	1	4	
(a)	) parents about their child's academic achievements.	47%	34%	3%	3%	13%	32
	Parents support me when	9	15	1	2	5	
(b)	b) addressing an academic problem with their child.	28%	47%	3%	6%	16%	32
	Parents support me when	7	16	3	2	4	
(c)	addressing a behavior problem with their child.	22%	50%	9%	6%	13%	32
	Parent input about student	15	12	1	1	3	
(d)	) learning needs is respected and valued at this school.	47%	38%	3%	3%	9%	32
	Parent input is used to	9	13	3	0	7	
(e)	improve instruction at this school.	28%	41%	9%	0%	22%	32



How strongly do you agree or disagree with each of the following statements?

Below are statements related to safety and behavior. As you respond, please think about your experiences this school year.

		Strongly Agree	Agree	Disagree	Strongly Disagree	Don't Know	Total Responses
		20	12	0	0	0	
(a)	This school is safe.	63%	38%	0%	0%	0%	32
	Discipline is enforced fairly for all students at school.	9	14	6	2	1	
(b)		28%	44%	19%	6%	3%	32
		17	12	3	0	0	
(c)	Bullying is not tolerated.	53%	38%	9%	0%	0%	32
	Alashal and/or drug use is not	24	5	0	0	2	
(d)	Alcohol and/or drug use is not a problem at this school.	77%	16%	0%	0%	6%	31
	This school is free of	24	5	0	0	2	
(e)	weapons.	77%	16%	0%	0%	6%	31
	Vaping is not a problem at this school.	24	7	0	0	1	
(f)		75%	22%	0%	0%	3%	32
, ,	Students respect teachers at	5	18	6	2	1	
(g)	this school.	16%	56%	19%	6%	3%	32
	Staff members treat students	15	16	1	0	0	
(h)	with respect.	47%	50%	3%	0%	0%	32
	I have the support I need to	6	17	5	2	1	
(i)	maintain order and discipline at this school.	19%	55%	16%	6%	3%	31
	All school staff members are	23	7	1	0	1	
(j)	aware of the safety and security procedures.	72%	22%	3%	0%	3%	32
<i>/</i> 1 \	All students are aware of the	20	11	0	0	1	
(K)	safety and security procedures.	63%	34%	0%	0%	3%	32
	Staff members are	19	11	1	0	1	
(I)	responsive when students report bullying.	59%	34%	3%	0%	3%	32



#### How strongly do you agree or disagree with each of the following statements? Below are statements about how your school operates. As you respond, please think about your experiences this school year. **Strongly** Strongly Total **Agree** Disagree **Don't Know** Disagree **Agree** Responses 16 14 0 1 (a) My instructional materials are in good condition. 32 50% 44% 3% 0% 3% 2 I have the materials I need — 11 12 6 1 (b) such as textbooks, computers 32 and visual aids — to 34% 19% 3% 6% 38% effectively teach my classes. 19 11 2 0 0 (c) My school is kept clean. 32 59% 0% 34% 6% 0% This school is well-19 12 0 0 maintained, with working air (d) conditioning and heat, 32 0% 0% 59% 38% 3% adequate lighting, and wellkept grounds. My instructional materials are in good condition. -50% (N=32)I have the materials I need - such as textbooks. computers and visual aids - to effectively teach my 34% 38% (N=32)My school is kept clean. -59% (N=32)This school is well-maintained, with working air conditioning and heat, adequate lighting, and-59% (N=32)well-kept grounds. 0% 20% 40% 60% 80% 100% Agree Strongly Agree Disagree Strongly Disagree Don't Know

#### How strongly do you agree or disagree with each of the following statements? Below are statements related to faculty relations and support. As you respond, please think about your experiences this school year. **Strongly** Strongly Total Agree Disagree **Don't Know** Disagree **Agree** Responses 19 0 11 1 1 Collaboration is encouraged (a) among teachers and staff at 32 59% 34% 0% 3% 3% this school. I feel respected and 13 16 3 0 0 (b) supported by the principal 32 and other administrators at 41% 50% 9% 0% 0% this school. 16 14 2 0 0 I feel respected and (c) supported by other teachers 32 50% 0% 44% 6% 0% at this school. 13 17 0 1 (d) I enjoy working at this school. $\frac{}{41\%}$ 32 0% 3% 53% 3% Collaboration is encouraged among teachers and staff 59% (N=32)at this school. I feel respected and supported by the principal and 41% (N=32)other administrators at this school. I feel respected and supported by other teachers at 50% (N=32)this school. I enjoy working at this school. 41% 53% (N=32)0% 20% 40% 60% 80% 100%

Strongly Agree

Agree

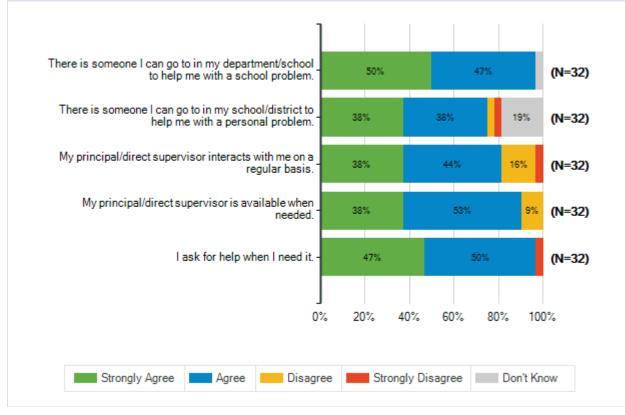
Disagree

Strongly Disagree

Don't Know

# How strongly do you agree or disagree with each of the following statements? Below are additional statements about staff support. As you respond, please think about your experiences this school year.

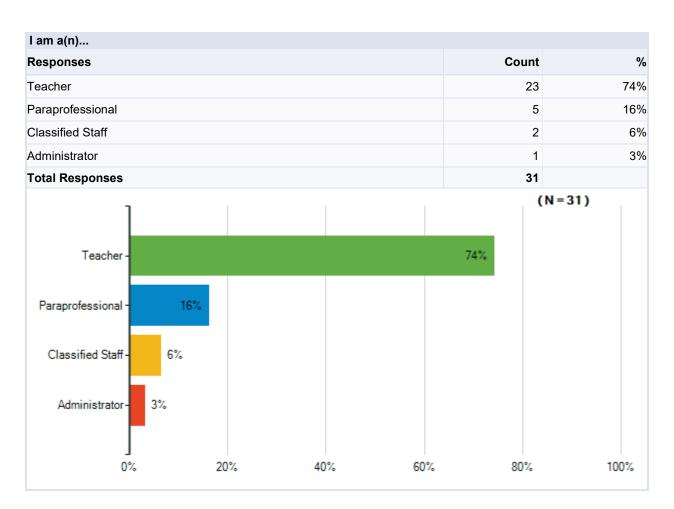
		Strongly Agree	Agree	Disagree	Strongly Disagree	Don't Know	Total Responses
	There is someone I can go to in my department/school to	16	15	0	0	1	
(a)		50%	47%	0%	0%	3%	32
	There is someone I can go to	12	12	1	1	6	
(b)	b) in my school/district to help me with a personal problem.	38%	38%	3%	3%	19%	32
	My principal/direct supervisor	12	14	5	1	0	
(c)	interacts with me on a regular basis.	38%	44%	16%	3%	0%	32
	My principal/direct supervisor	12	17	3	0	0	
(d)	My principal/direct supervisor is available when needed.	38%	53%	9%	0%	0%	32
		15	16	0	1	0	
(e)	(e) I ask for help when I need it.	47%	50%	0%	3%	0%	32



#### How strongly do you agree or disagree with each of the following statements? Below are additional statements about the professional development you have received throughout your time with Lamar CISD. **Strongly** Strongly Total **Agree** Disagree **Don't Know** Disagree **Agree** Responses 7 11 13 0 1 LCISD offers quality (a) professional development 32 34% 41% 22% 0% 3% opportunities. I have been provided with professional development 12 16 4 0 0 (b) opportunities and/or training to meet the current 32 50% 13% 0% 0% 38% requirements and expectations of my job. 0 0 20 11 1 I feel prepared to meet the 32 needs of my students. 0% 63% 34% 3% 0% 13 13 6 0 0 I am provided resources to (d) meet the needs of my 32 41% 41% 0% 0% 19% students. LCISD offers quality professional development 34% 41% (N=32)opportunities. I have been provided with professional development opportunities and/or training to meet the current-38% 50% (N=32)requirements and expectations of my job. I feel prepared to meet the needs of my students. -63% (N=32)I am provided resources to meet the needs of my 41% 41% 19% (N=32)students. 0% 20% 40% 60% 80% 100% Strongly Agree Disagree Strongly Disagree Don't Know Agree

#### **Overall Perceptions of Equity** Thinking about Lamar CISD, how strongly do you agree or disagree with each of the following statements? Strongly Strongly **Total** Agree Disagree **Don't Know** Agree Disagree Responses 18 13 1 0 0 All students have equitable (a) access and opportunity to 32 56% 0% 41% 3% 0% succeed. 10 4 1 6 11 The district distributes (b) resources equitably to all 32 34% 31% 13% 3% 19% schools in the district. The district equitably 16 10 2 0 4 represents students and (c) families of diverse 32 50% 31% 6% 0% 13% backgrounds. 16 12 0 3 1 (d) The district treats students equitably. 32 50% 38% 3% 0% 9% 9 2 0 15 6 Curriculum materials are 32 culturally diverse. 28% 47% 6% 0% 19% All students have equitable access and opportunity to 56% 41% (N=32)succeed. The district distributes resources equitably to all 34% 13% 19% (N=32)schools in the district. The district equitably represents students and 50% 13% (N=32)families of diverse backgrounds. The district treats students equitably. -50% 38% 9% (N=32)Curriculum materials are culturally diverse. -28% 19% (N=32)0% 20% 40% 60% 80% 100% Strongly Agree Agree Disagree Strongly Disagree Don't Know

#### **Culture and Climate** Thinking about your school, how strongly do you agree or disagree with each of the following statements? Strongly Strongly Total Agree Disagree **Don't Know** Agree Disagree Responses School leaders and staff at 23 7 0 0 2 (a) my student's school are welcoming to families of all 32 72% 22% 0% 0% 6% cultures. 2 School leaders and staff at 9 0 21 0 my student's school are 32 welcoming to families of all 66% 28% 0% 0% 6% economic backgrounds. School leaders and staff at 22 8 0 0 2 my student's school are welcoming to families of all 32 69% 25% 0% 0% 6% races/ethnicities. School leaders and staff at 22 7 0 0 3 my student's school are welcoming to families of all 32 69% 22% 0% 0% 9% religions. School leaders and staff at 22 8 0 0 2 my student's school are (e) welcoming to families who 32 69% 25% 0% 0% 6% speak languages other than English. School leaders and staff at my student's school are 72% (N=32)welcoming to families of all cultures. School leaders and staff at my student's school are 66% (N=32)welcoming to families of all economic backgrounds. School leaders and staff at my student's school are 69% welcoming to families of all races/ethnicities. (N=32)School leaders and staff at my student's school are 69% 22% (N=32)welcoming to families of all religions. School leaders and staff at my student's school are welcoming to families who speak languages other than -69% (N=32)English. 0% 20% 40% 60% 80% 100% Strongly Agree Agree Disagree Strongly Disagree Don't Know

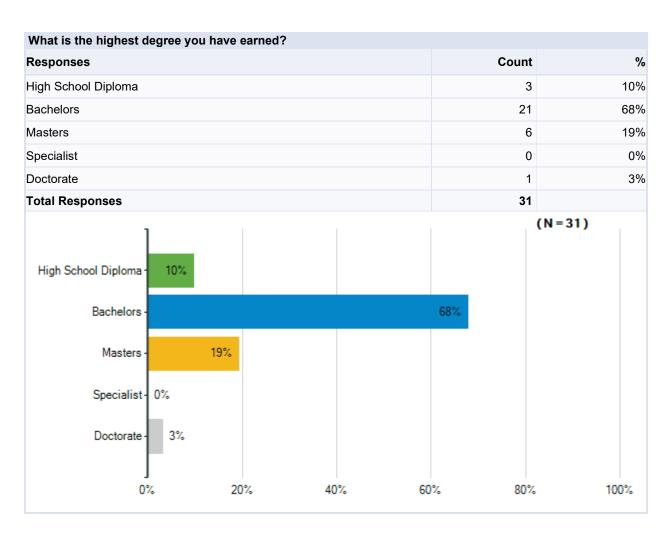


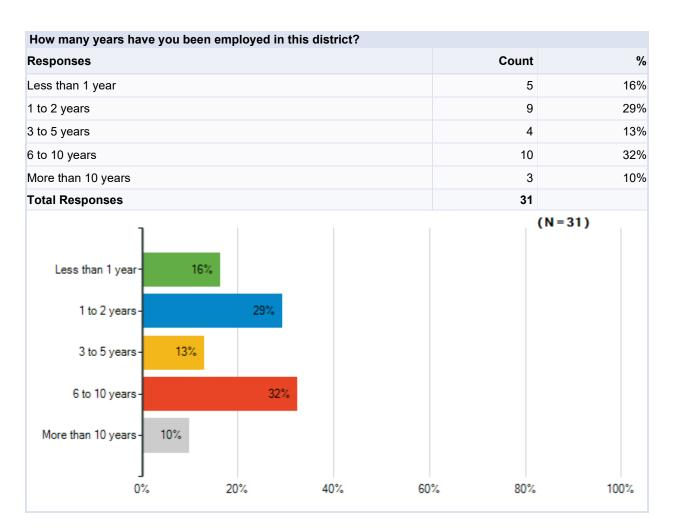
				%
			Count 1	5%
				21%
			6	32%
			6	32%
			9	47%
			6	32%
			6	32%
			0	0%
				0%
				0%
				0%
				0%
				0%
				0%
			38	
323	47%			N = 19)
				100%
	32° 32° 32°	32% 32% 47% 32% 32%	32% 32% 47% 32% 32%	4 6 6 9 9 6 6 6 0 0 0 0 0 0 0 0 0 0 0 0 0

**Note:** Multiple answers per participant possible. Percentages added may exceed 100 since a participant may select more than one answer for this question.

Responses				Count	%
Language Arts				11	55%
Mathematics				11	55%
Science				10	50%
Social Studies				10	50%
Foreign Languages				0	0%
Art, Music, Other Performing Arts				2	10%
Special Education				0	0%
English Language Learners				2	10%
Physical Education				2	10%
Career/Vocational				0	0%
Not Applicable				0	0%
Other (Please specify)				2	10%
Total Unique Responses				20	
Total Responses				50	
•				(N=2	0)
Language Arts  Mathematics Science Social Studies Foreign Languages Art, Music, Other Performing Arts Special Education English Language Learners Physical Education Career/Vocational Not Applicable Other (Please specify)	- 0% - 10% - 0% - 10% - 10% - 0%		5% 5%		

**Note:** Multiple answers per participant possible. Percentages added may exceed 100 since a participant may select more than one answer for this question.





Responses	Cour	nt	%		
Asian				0	0%
Native Hawaiian or Pacific Islander				0	0%
Black or African American				3	11%
Multi-Racial				0	0%
Hispanic or Latino				5	18%
White			2	20	71%
American Indian and Alaska Native				0	0%
Total Responses			2	28	
Asian - Native Hawaiian or Pacific Islander - Black or African American- Multi-Racial - Hispanic or Latino-	0%				
White-			71%		
American Indian and Alaska Native -	0%				

0%

20%

40%

80%

100%

60%